T Phoenix

Digital **Essentials**:

Getting started

A quick look at the key things you need to know before you get started





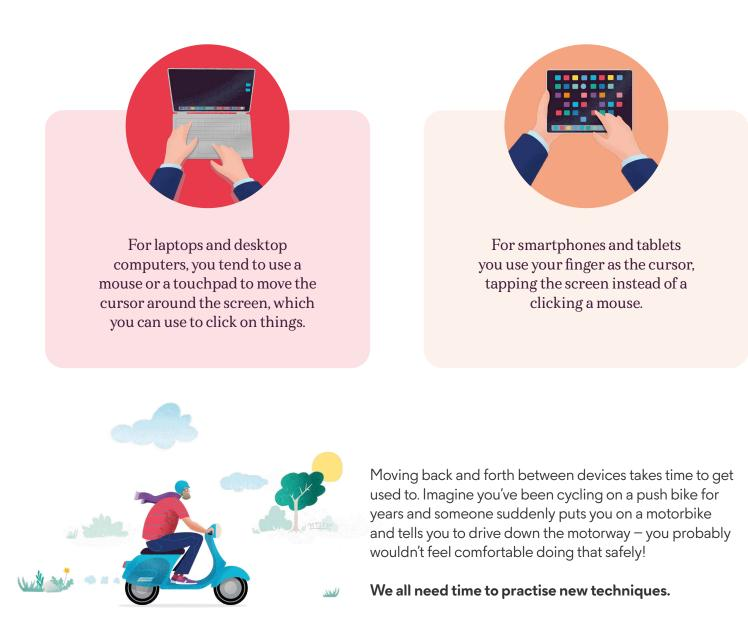
PHOENIX LIFE

Not all devices work in the same way



Think about the difference between a bicycle and a motorbike – both have two wheels, require balance, and are classed as bikes. However, just because you can ride one, doesn't mean you necessarily can ride the other.

Likewise, laptops, desktop computers PCs, smartphones and tablets are all types of devices. But, just like the bicycle and the motorbike, they also require different ways to get them to work. The main difference between devices is how you move around them.



Digital **essentials**

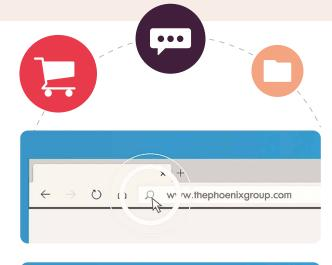
Devices can use different <mark>browsers</mark>

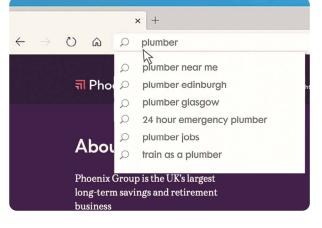
Think about browsers as your gateway to the internet – they let you view website pages on your devices.

All devices which access the internet have a browser built in by default. For example, if you're using a Windows device, you'll likely see 'Microsoft Edge' on your screen, or on an Apple device, you'll see 'Safari'. Usually you'll find them at the bottom of the screen, and you just need to click or tap the icon to open a browser page.

You can use the default browser that's already set up on your device, or choose a different one if you want to.







Using your browser

All browsers have an address bar, usually at the top of the page. If you already know the website address you want to go to (usually starting with www. and ending in something like .co.uk, .ie or .com), you can type this in here and press Search.

The address bar also lets you search the internet using key words. So, if you're not sure of the exact website address, you can simply type in whatever you want to look for, and you'll see a list of matching results from different websites.

You can explore the list of results using 'tabs' to open new pages without losing your original page, which is really handy if you've got a lot of search results you're interested in.


Digital essentials

Using <mark>tabs</mark>

'Tabs' in your browser work just like the dividers in a filing cabinet, allowing you to easily move between website pages.

Tabs make comparing different websites easy, which is really handy when you're shopping around for a bargain.

In any open internet browser, you can select the "+" sign to open a new tab. This will always be somewhere at the top of the screen. Each open tab can be closed individually by clicking selecting the "X" on the right side of the tab. If the tab doesn't show an "X," and you're on a laptop or desktop computer, you can hover your cursor over the tab.







Now you know how to use your browser, we'll look next at how you can stay safe and up to date.

This guide features materials protected by the Fair Use guidelines of the Copyright Act. Any intellectual property used is owned and trademarked by each individual company shown.

© 2021 Phoenix Group. All rights reserved.

Phoenix Life Limited, ReAssure Limited and Standard Life Assurance Limited are all part of Phoenix Group Holdings Plc and authorised by the Prudential Regulation Authority and regulated by the Financial Conduct Authority and the Prudential Regulation Authority. Phoenix Group Holdings Plc is registered in England 11606773 at 20 Old Bailey, London EC4M 7AN. Phoenix Life Limited is registered in England No. 1016269. Registered office: 1 Wythall Green Way, Wythall, Birmingham, B47 6WG. ReAssure Limited is registered in England No. 00754167. Registered office: Windsor House, Telford Centre, Telford, Shropshire, TF3 4NB. Standard Life Assurance Limited is registered in Scotland No. SC286833. Registered office: Standard Life House, 30 Lothian Road, Edinburgh, EH1 2DH. PHO0629/221-0647/September 2022